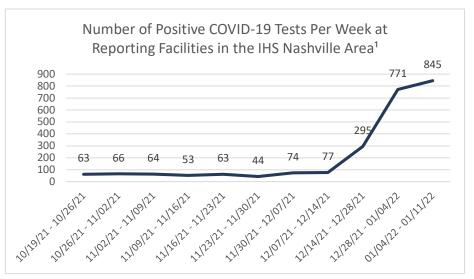
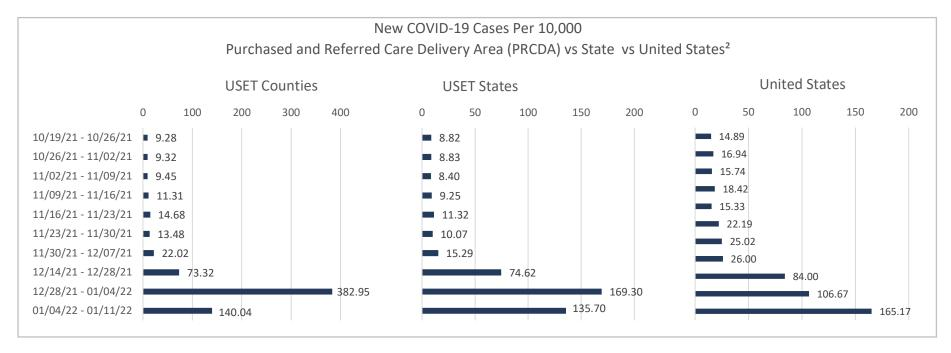
Number of Positive COVID-19 Tests at Reporting Facilities in the IHS

Nashville Area in the Last Week: 845

Cumulative Total of Positive COVID-19 Tests at Reporting Facilities in the IHS Nashville Area: 12440

7 Day Positivity Rate at Reporting Facilities in the IHS Nashville Area: 29.5%





¹ Data from daily reports to the Indian Health Service Nashville Area Office.

² Data from the Centers for Disease Control and Prevention and state health department websites. Data is mined every Monday and Tuesday. Please note that county and state level datapoints for Florida have been removed from the USET PRCDA and USET State rates, as daily COVID-19 case data for Florida is not available to report on at this time.

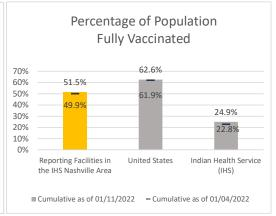
Data for Reporting Facilities in the IHS Nashville Area as of 01/11/2022

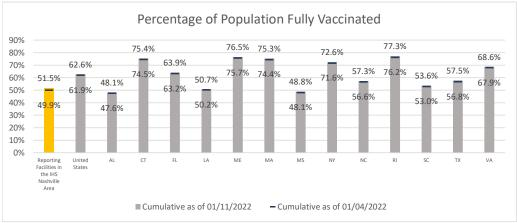
Total Number of Doses Administered: 70763

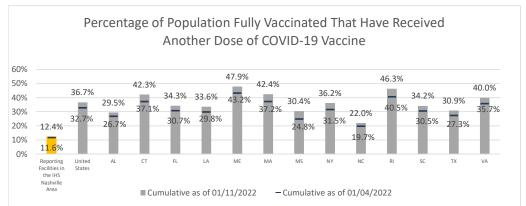
Number of People Partially Vaccinated: 7931 (14.3% of the User Population)

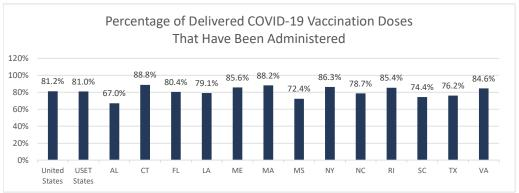
Number of People Fully Vaccinated: 28487 (51.5% of the User Population)

Number of Additional Doses Administered: 6832 (12.4% of the User Population)









Data is mined from the Centers for Disease Control and Prevention's COVID-19 Data Tracker on Tuesdays. Additional information found on the data table and graphs for "Percentage of Population Fully Vaccinated" and "Percentage of Population Fully Vaccinated That Have Received Another Dose of COVID-19 Vaccine" are obtained from daily reports from the Indian Health Service (IHS) COVID-19 Dashboard/ VAMS.